
HXFELE

cabinet :: accessories



Maximum load capacity 15 kg (33 lbs.)



Kitchen Accessory Systems



*Note: For the specification of a correct adhesive bond for the fitting of the glass top, please contact your glass supplier.

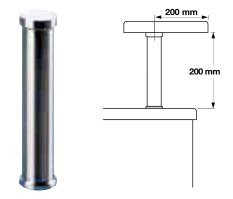


Bio-Fix™ products from Häfele.

Dimensional data not binding. We reserve the right to alter specifications without notice.

5.104 TCH 02

Countertop Supports



90° Countertop support for solid tops

Mounted on the countertop

Size 50 x 200 mm

Finish: steel, chrome-plated

Cat. No. 505.15.200

Packing: 1 pc. (includes mounting hardware)

90° Countertop support for glass tops

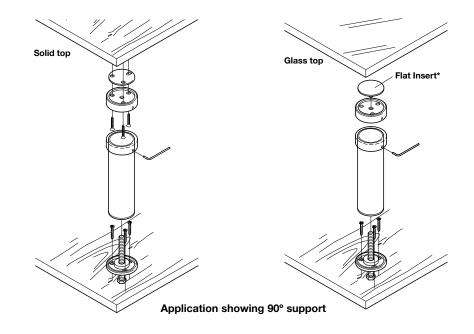
Mounted on the countertop and with glue to the glass

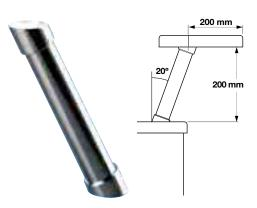
Size 50 x 200 mm

Finish: steel, chrome-plated

Cat. No. 505.15.201

Packing: 1 pc. (includes mounting hardware)





Angled Countertop support slanted 20° for solid tops

Mounted on the countertop

Size 50 x 200 mm

Finish: steel, chrome-plated

Cat. No. 505.15.210

Packing: 1 pc. (includes mounting hardware)

Angled Countertop support slanted 20° for glass tops Mounted on the countertop and with glue to glass.

Size 50 x 200 mm (2" x 7 ⁷/₈") Finish: steel, chrome-plated

Cat. No. 505.15.211

Packing: 1 pc. (includes mounting hardware)